Network Working Group Internet-Draft

Intended status: Standards Track

Expires: March 30, 2014

M. Douglass RPI

September 26, 2013

Support for Icalendar Relationships draft-douglass-ical-relations-01

Abstract

This specification updates RELATED-TO and introduces new iCalendar properties LINK and RELATED-ID to allow better linking and grouping of iCalendar components and related data.

Status of This Memo

This Internet-Draft is submitted in full conformance with the provisions of BCP 78 and BCP 79.

Internet-Drafts are working documents of the Internet Engineering Task Force (IETF). Note that other groups may also distribute working documents as Internet-Drafts. The list of current Internet-Drafts is at http://datatracker.ietf.org/drafts/current/.

Internet-Drafts are draft documents valid for a maximum of six months and may be updated, replaced, or obsoleted by other documents at any time. It is inappropriate to use Internet-Drafts as reference material or to cite them other than as "work in progress."

This Internet-Draft will expire on March 30, 2014.

Copyright Notice

Copyright (c) 2013 IETF Trust and the persons identified as the document authors. All rights reserved.

This document is subject to BCP 78 and the IETF Trust's Legal Provisions Relating to IETF Documents (http://trustee.ietf.org/license-info) in effect on the date of publication of this document. Please review these documents carefully, as they describe your rights and restrictions with respect to this document. Code Components extracted from this document must include Simplified BSD License text as described in Section 4.e of the Trust Legal Provisions and are provided without warranty as described in the Simplified BSD License.

Table of Contents

1. Int	troduction	•		2
1.1.	Structured iCalendar relationships			2
1.2.	Grouped iCalendar relationships			3
1.3.	Linked relationships			3
1.4.	Caching and offline use			4
1.5.	Conventions Used in This Document			4
2. Ref	ference Types			4
3. Lin	nk Relation Types			4
4. Red	defined Relation Type Value			5
5. New	w Property Parameters	•		7
5.1.	Rel			7
5.2.	Gap			8
5.3.	Title	•		8
6. New	w Parameter Values	•		8
	w Properties			9
7.1.	Link	•		9
7.2.	Related-id	•		10
8. Red	defined RELATED-TO Property	•		12
	RELATED-TO			12
9. Sec	curity Considerations	•		14
10. IAN	NA Considerations	•		14
	knowledgements			14
12. Nor	rmative References	•		14
	ix A. Change log			15
Nuthor/	's Address			1 5

1. Introduction

Icalendar entities often need to be related to each other or to associated meta-data. These relationships can take the following forms

Structured iCalendar: Icalendar entities are related to each other in some structured way, for example as parent, sibling, before, after.

Grouped iCalendar: Icalendar entities are related to each other as a group. CATEGORIES are often used for this purpose but are problematic for application developers.

Linked: Icalendar entities and non-iCalendar entities are linked to each other.

1.1. Structured iCalendar relationships

The currently existing iCalendar [RFC5545] RELATED-TO property has no support for temporal relationships as used by standard project management tools.

The RELTYPE parameter is extended to take new values defining temporal relationships, a GAP parameter is defined to provide lead and lag values and RELATED-TO is extended to allow URI values. These changes allows the RELATED-TO property to define a richer set of relationships useful for project management.

1.2. Grouped iCalendar relationships

This specification defines a new RELATED-ID property which allows arbitrary groups of entities to be created. This provides a more structured approach to categorization, allowing namespaced values and providing some assurance for applications that these groupings will be preserved.

1.3. Linked relationships

The currently existing iCalendar standard [RFC5545] lacks a general purpose method for referencing additional, external information relating to calendar components.

This document proposes a method for referencing typed external information that can provide additional information about an iCalendar component. This new LINK property is closely aligned to the LINK header defined in [RFC5988]

The LINK property defines a typed reference or relation to external meta-data or related resources. By providing type and format information as parameters, clients and servers are able to discover interesting references and make use of them, perhaps for indexing or the presentation of interesting links for the user.

It is often necessary to relate calendar components. The current RELATED-TO property only allows for a UID which is inadequate for many purposes. Allowing other types may help but might raise a number of backward compatibility issues. The link property can link components in different collections or even on different servers.

When publishing events it is useful to be able to refer back to the source of that information. The actual event may have been consumed from a feed or an ics file on a web site. A LINK property can provide a reference to the originator of the event.

Beyond the need to relate elements temporally, project management tools often need to be able to specify the relationships between the

various events and tasks which make up a project. The LINK property provides such a mechanism.

1.4. Caching and offline use

A section about offline use. Use the link type to identify important pieces of data.

Client may load subset of data due to e.g. a time-range query. Should it pull in all the related data?

1.5. Conventions Used in This Document

The key words "MUST", "MUST NOT", "REQUIRED", "SHALL", "SHALL NOT", "SHOULD", "SHOULD NOT", "RECOMMENDED", "NOT RECOMMENDED", "MAY", and "OPTIONAL" in this document are to be interpreted as described in [RFC2119].

2. Reference Types

The actual reference value can take three forms specified by the type parameter

URI: The default type. This is a URI referring to the target.

UID: This allows for linking within a single collection and the value is assumed to be another component within that collection.

REFERENCE: An xpointer. In an XML environment it may be necessary to refer to an external XML artifact. The XPointer is defined in [W3C.WD-xptr-xpointer-20021219] and allows addressing portions of XML documents.

3. Link Relation Types

[RFC5988] defines two form of relation types, registered and extension. Registered relation types are added to a registry defined by [RFC5988] while extension relation types are specified as unique unregistered URIs, (at least unregistered in the [RFC5988] registry).

The relation types defined here will be registered with IANA in accordance with the specifications in [RFC5988].

4. Redefined Relation Type Value

Relationship parameter type values are defined in section 3.2.15. of [RFC5545]. This specification redefines that type to include the new temporal relationship values FINISHTOSTART, FINISHTOFINISH, STARTTOFINISH and STARTTOSTART. It also adds the DEPENDS-ON value to provide a link to an component upon which the current component depends.

Format Definition:

This property parameter is defined by the following notation:

```
= "RELTYPE" "="
reltypeparam
                       ("PARENT" ; Parent relationship - Default / "CHILD" ; Child relationship
                       / "CHILD" ; Child relationship
/ "SIBLING" ; Sibling relationship
                       / "DEPENDS-ON" ; refers to previous task
                       / "FINISHTOSTART" ; Temporal relationship
                       / "FINISHTOFINISH" ; Temporal relationship
/ "STARTTOFINISH" ; Temporal relationship
                       / "STARTTOSTART" ; Temporal relationship
                       / iana-token ; Some other IANA-registered
                                        ; iCalendar relationship type
                       / x-name) ; A non-standard, experimental
                                       ; relationship type
```

Description: This parameter can be specified on a property that references another related calendar component. The parameter may specify the hierarchical relationship type of the calendar component referenced by the property when the value is PARENT, CHILD or SIBLING. If this parameter is not specified on an allowable property, the default relationship type is PARENT. Applications MUST treat x-name and iana-token values they don't recognize the same way as they would the PARENT value.

It defines the temporal relationship when the value is one of the project management standard relationships FINISHTOSTART, FINISHTOFINISH, STARTTOFINISH or STARTTOSTART. This property will be present in the predecessor entity and will refer to the successor entity. The GAP parameter specifies the lead or lag time between the predecessor and the successor. In the description of each temporal relationship below we refer to Task-A which contains and controls the relationship and Task-B the target of the relationship.

RELTYPE=PARENT: Identifies the referenced calendar component is a superior of calendar component

RELTYPE=CHILD: Indicates that the referenced calendar component is a subordinate of the calendar component.

RELTYPE=SIBLING: Indicates that the referenced calendar component is a peer of the calendar component.

RELTYPE=DEPENDS-ON: Indicates that the current calendar component depends on the referenced calendar component in some manner. For example a task may be blocked waiting on the other, referenced,

RELTYPE=FINISHTOSTART: Task-B cannot start until Task-A finishes. For example, when sanding is complete, painting can begin.

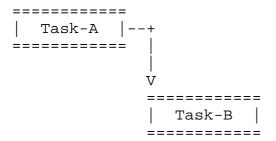


Figure 1: Finish to start relationship

RELTYPE=FINISHTOFINISH: Task-B cannot finish before Task-A is finished, that is the end of Task-A defines the end of Task-B. For example, we start the potatoes, then the meat then the peas but they should all be cooked at the same time.

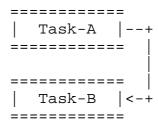


Figure 2: Finish to finish relationship

RELTYPE=STARTTOFINISH: The start of Task-A (which occurs after Task-B) controls the finish of Task-B. For example, ticket sales (Task-B) end when the game starts (Task-A).

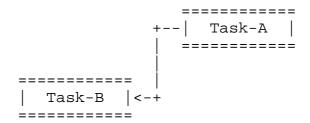


Figure 3: Start to finish relationship

RELTYPE=STARTTOSTART: The start of Task-A triggers the start of Task-B, that is Task-B can start anytime after Task-A starts.

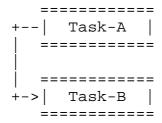


Figure 4: Start to start relationship

5. New Property Parameters

5.1. Rel

Parameter name: REL

Purpose: To specify the relationship of data referenced by a LINK property.

Format Definition:

This parameter is defined by the following notation:

```
= "REL" "="
relparam
              ("SOURCE" ; Link to source of this component
             / DQUOTE uri DQUOTE
             / x-name ; Experimental reference type
              / iana-token) ; Other IANA registered type
```

Description: This parameter MUST be specified on all LINK properties, and defines the type of reference. This allows programs consuming this data to automatically scan for references they support. In addition to the values defined here any value

defined in [RFC5988] may be used. There is no default relation type.

REL=SOURCE: identifies the source of the event information.

Registration: These relation types are registered in [RFC5988]

5.2. Gap

Parameter name: GAP

Purpose: To specify the length of the gap, positive or negative between two temporally related components.

Format Definition:

This parameter is defined by the following notation:

gapparam = "GAP" "=" dur-value

Description: This parameter MAY be specified on the RELATED-TO property, and defines the duration of time between the predecessor and successor in an interval.

5.3. Title

Parameter name: TITLE

Purpose: To provide a human readable title.

Format Definition:

This parameter is defined by the following notation:

titleparam = "TITLE" "=" text

Description: This parameter MAY be specified on all LINK properties, and provides a human readable label, perhaps for icons or links..

6. New Parameter Values

This specification defines a new value to be used with the VALUE property parameter:

UID VALUE=UID indicates that the associated value is the UID for a component.

REFERENCE VALUE=REFERENCE indicates that the associated value is an xpointer referencing an associated XML artifact.

7. New Properties

7.1. Link

Property name: LINK

Purpose: This property provides a reference to external information about a component.

Value type: URI, TEXT or REFERENCE

Property Parameters: Non-standard, reference type or format type parameters can be specified on this property.

Conformance: This property MAY be specified in any iCalendar component.

Description: When used in a component the value of this property points to additional information related to the component. For example, it may reference the originating web server.

Format Definition:

This property is defined by the following notation:

```
= "LINK" linkparam ":" ( ":" uri ) /
link
                    ";" "VALUE" "=" "REFERENCE"
                    ":" text
                  CRLF
linkparam
              = *(
                ; the following is MANDATORY
                ; and MAY occur more than once
                (";" relparam) /
                ; the following are MANDATORY
                ; but MUST NOT occur more than once
                (";" fmttypeparam) /
                (";" titleparam) /
                ; the following is OPTIONAL
                ; and MAY occur more than once
                (";" xparam)
                )
```

Example:

The following is an example of this property. It points to a server acting as the source for the calendar object.

> LINK; REL=SOURCE; TITLE=The Eqq: http://example.com/events

7.2. Related-id

Property name: RELATED-ID

Purpose: This property allows iCalendar entities to be grouped.

Value type: TEXT

Property Parameters: Non-standard parameters can be specified on this property.

Conformance: This property MAY be specified multiple times in any iCalendar component.

Description: The value of this property is a namespaced value using Clark notation, that is the namespace is enclosed in braces, "{", "}". The part following the namespace is defined by the owner of that namespace and may be simple text, a path or any appropriate text value.

In effect this property provides a more controlled categorization of calendar entities.

A CUA MUST preserve any RELATED-ID property with a namespace it does not recognize or own. This allows other CUAs to use the RELATED-ID to define groups which only have significance to that application. For example, a project management tol may flag all tasks that form part of a specific project, or an itinerary tool may flag all events that are part of an itinerary.

Format Definition:

This property is defined by the following notation:

```
related-id = "RELATED-ID" relidparam ":" text CRLF
relidparam = *(
               ; the following is OPTIONAL
               ; and MAY occur more than once
               (";" xparam)
               )
```

Example:

The following is an example of this property. It defines an id in the org.calconnect namespace.

RELATED-ID: { org.calconnect.project } Main-Project

8. Redefined RELATED-TO Property

8.1. RELATED-TO

Property name: RELATED-TO

Purpose: This property is used to represent a relationship or reference between one calendar component and another. The definition here extends the definition in Section 3.8.4.5. of [RFC5545] by allowing URI values adn a GAP parameter.

Value type: URI or TEXT

Property Parameters: Non-standard, reference type, gap, value or format type parameters can be specified on this property.

Conformance: This property MAY be specified in any iCalendar component.

Description: By default or when VALUE=UID is specified, the property value consists of the persistent, globally unique identifier of another calendar component. This value would be represented in a calendar component by the "UID" property.

By default, the property value points to another calendar component that has a PARENT relationship to the referencing object. The "RELTYPE" property parameter is used to either explicitly state the default PARENT relationship type to the referenced calendar component or to override the default PARENT relationship type and specify either a CHILD or SIBLING relationship or a temporal relationship.

The PARENT relationship indicates that the calendar component is a subordinate of the referenced calendar component. The CHILD relationship indicates that the calendar component is a superior of the referenced calendar component. The SIBLING relationship indicates that the calendar component is a peer of the referenced calendar component.

The FINISHTOSTART, FINISHTOFINISH, STARTTOFINISH or STARTTOSTART relationships define temporal relationships as specified in the reltype parameter definition.

Changes to a calendar component referenced by this property can have an implicit impact on the related calendar component. For example, if a group event changes its start or end date or time, then the related, dependent events will need to have their start and end dates changed in a corresponding way. Similarly, if a

PARENT calendar component is cancelled or deleted, then there is an implied impact to the related CHILD calendar components. This property is intended only to provide information on the relationship of calendar components. It is up to the target calendar system to maintain any property implications of this relationship.

Format Definition:

```
This property is defined by the following notation:
```

```
= "RELATED-TO" relparam ( ":" text ) /
related
             (
               ";" "VALUE" "=" "UID"
               ":" uid
             )
               ";" "VALUE" "=" "URI"
               ":" uri
             CRLF
relparam
           = *(
           ; The following are OPTIONAL,
           ; but MUST NOT occur more than once.
           (";" reltypeparam) /
           ("; gapparam) /
           ; The following is OPTIONAL,
           ; and MAY occur more than once.
           (";" other-param)
           )
```

Example:

The following are examples of this property.

RELATED-TO:jsmith.part7.19960817T083000.xyzMail@example.com

RELATED-TO:19960401-080045-4000F192713-0052@example.com

RELATED-TO; VALUE=URI; RELTYPE=STARTTOFINISH: http://example.com/caldav/user/jb/cal/ 19960401-080045-4000F192713.ics

9. Security Considerations

Applications using the LINK property need to be aware of the risks entailed in using the URIs provided as values. See [RFC3986] for a discussion of the security considerations relating to URIs.

10. IANA Considerations

11. Acknowledgements

The author would like to thank the members of the Calendaring and Scheduling Consortium technical committees and the following individuals for contributing their ideas, support and comments:

Adrian Apthorp, Cyrus Daboo, Marten Gajda

The authors would also like to thank the Calendaring and Scheduling Consortium for advice with this specification.

12. Normative References

- [RFC2119] Bradner, S., "Key words for use in RFCs to Indicate Requirement Levels", BCP 14, RFC 2119, March 1997.
- [RFC3688] Mealling, M., "The IETF XML Registry", BCP 81, RFC 3688, January 2004.
- [RFC3986] Berners-Lee, T., Fielding, R., and L. Masinter, "Uniform Resource Identifier (URI): Generic Syntax", STD 66, RFC 3986, January 2005.
- [RFC5545] Desruisseaux, B., "Internet Calendaring and Scheduling Core Object Specification (iCalendar)", RFC 5545, September 2009.

[RFC5988] Nottingham, M., "Web Linking", RFC 5988, October 2010.

[W3C.REC-xml-20060816]

Sperberg-McQueen, C., Paoli, J., Maler, E., Yergeau, F., and T. Bray, "Extensible Markup Language (XML) 1.0 (Fourth Edition)", World Wide Web Consortium FirstEdition RECxml-20060816, August 2006, <http://www.w3.org/TR/2006/REC-xml-20060816>.

[W3C.WD-xptr-xpointer-20021219]

DeRose, S., Daniel, R., and E. Maler, "XPointer xpointer() Scheme", World Wide Web Consortium WD WD-xptrxpointer-20021219, December 2002, <http://www.w3.org/TR/2002/WD-xptr-xpointer-20021219>.

Appendix A. Change log

V01: 2013-09-26 MD

- o Removed "Improved" from title
- o Fixed typos and examples
- o Removed gap param from link

2013-06-02 MD Initial version

Author's Address

Michael Douglass Rensselaer Polytechnic Institute 110 8th Street Troy, NY 12180 USA

Email: douglm@rpi.edu URI: http://www.rpi.edu/